4.4.2 (QlM) – Institution frequently updates its IT facilities and computer availability for students including Wi-Fi.

Response

"Technology by itself doesn't make leaders. Technology only amplifies true leadership"

The following are some of configurations of the systems present in the institution:

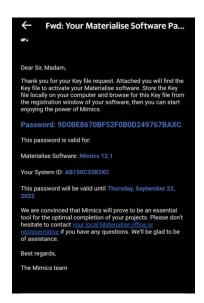
- 1. i3 processor (2.5.GHZ), 4 GB ram and 500 GB hard disc.
- 2. i5 processor 8 GB ram, 500 GB hard disc.
- 3. i7 8th generation processor, 8 GB ram, 250 GB SSD and 1 TB hard disc
- 4. i7 3rd generation processor, 8 GB ram, 1 TB hard disc.

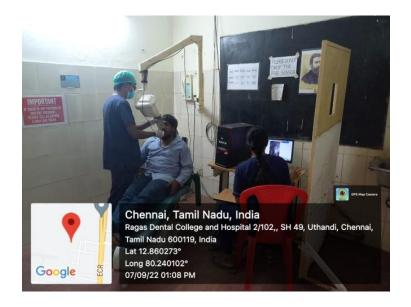
The department of Oral Medicine and Radiology has digital OPG and CEPH machines supported by with LAN connection and SINORA software.

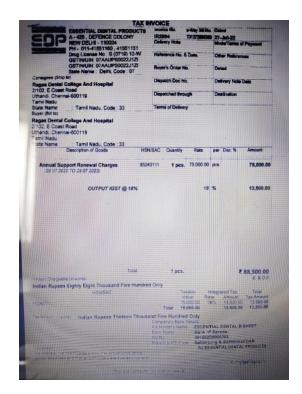
Department of Orthodontia has Dolphin 3D software

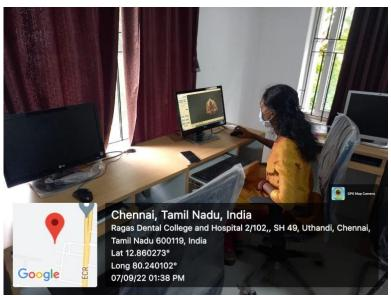
The Oral and Maxillofacial department of the institution has innovative software "MIMICS" by Materialise Belgium since 2007, which is used to reconstruct 2D CT data to virtual 3D object. It also provides to export and print the 3D object as a physical model which is a very good teaching tool as it enhances the diagnosis and treatment planning.

Departments of Oral Medicine and Radiology, Conservative Dentistry and Endodontics, Pedodontia and Periodontia have "RVG – E2 Dental for India 2.2.0".









PRINCIPAL

RAGAS DENTAL COLLEGE AND HOSPITAL

UTHANDI, CHENNAI-600 119.